
An Informed Home Buyer's Guide

Sheeba Kaladgi, Sales Representative | Royal LePage Wolle Realty, Brokerage





8 Steps to Finding the Right Home

Steps

- 01 Deciding Where and What to Buy
- **02** Getting Pre-Approved for a Mortgage
- 03 Choosing the Right REALTOR®
- 04 Become an Educated Buyer
- **05** Making an Educated Offer
- **06** Conditions, Home Inspections and Waivers
- 07 Preparing to Move
- 08 Move in Congratulations!



O1 Deciding Where and What to Buy

Congratulations on taking this first step toward buying a home. Pride of home ownership is indeed one of life's greatest joys and biggest accomplishments. It is an exciting time and my hope is that this guide will bring clarity and peace of mind during your home buying journey.

Let's get started! The first step is deciding where you want to live, what type of home you are looking for and what features are "must have's" or "would be nice to have's" in a home. Invariably, there will be tradeoffs, but rest assured I am here to help sort through the options to find you the best house, at the best price and with as many of your wants and needs as possible.

Questions to Help You Get Started

The Essentials

What type of home are you looking for? (Single family, semi-detached, condo, etc.)
What style of home is best for you? (Bungalow, split level, two storey, duplex, etc.)
What about the age of the home?
How many bedrooms and bathrooms do you need?
What are you looking for in a kitchen, family room? Do you want a separate dining room? What is your preferred layout?
Features
What are your high priority features? (Appliances, ensuite, fireplace, etc.)
What other types of rooms do you need? (Main floor laundry room, home office, etc.)

Questions Continued...

Exterior
What size of yard are you looking for? Is the backyard important? Or is a side yard okay?
What about the front yard?
What other landscaping features are important? (A fenced yard, play areas, pool, garden, etc.)
Is it important what direction the house faces?
Goals
Who are you sharing this home with and what are their needs? (For example, pets might need a fenced yard or extended family needs a separate entrance.)
How much do you want to invest beyond the purchase price of the home in terms of financial or sweat equity, if you can't find all the features that you want?
How long do you plan to live here? (This can impact the type of home, the location and how much you will spend.)

Questions Continued...

Features Continued
What about storage space?
Basements, lockers?
Do you need a garage or extra parking spaces?
Is energy efficiency important? Newer windows or a high-efficiency furnace?
Location
How is your daily commute? How easy is it to get to the places you need to go?
How close do you need to be to transit, shopping, schools, hospitals?
Are there any important location factors? (Backing on to parks, road traffic, etc.)

O2 | Getting Pre-Approved for a Mortgage

The mortgage industry is a highly competitive field and it is important to understand that interest rates can change at any time. Partnering with a mortgage advisor and/or financial institution to help you find the right mortgage product at the best rate is key to your home buying process.

5 Easy Steps to Get You Pre-Approved For a Mortgage

1. Talk with a mortgage advisor

Ideally someone who comes highly recommended. There are hundreds of options to choose from when it comes to lenders. Independent mortgage brokers tend to offer the most options because they do not just work with one bank. However, if you have a good relationship with your financial institution, contact them or *I'd* be happy to recommend someone as well.

2. Complete and submit your application with the mortgage advisor

They will collect your financial and personal information in order to find out how much mortgage you can carry.

3. Gather all the necessary documents

The mortgage broker will give you a list of documents that the banks/lenders need to finalize the mortgage.

4. Verification of your details

They will do their checks and balances to make sure you are not getting in over your head.

5. Obtain a copy of your pre-approval

This is a powerful negotiating tool, especially in a multiple offer situations. The seller of your dream home will feel more confident that you are the right person.

Having Pre-Approval Documentation Can Offer Other Benefits:

- Saves you time by only looking at properties that you can afford.
- Rate guarantees and mortgage terms can save you money for years to come.
- Less stress throughout the process. You will know that you are ready and capable of buying.
- Get a better deal on the home that you want. Sellers like to know that buyers already have financing in place.



O3 | Choosing The Right

First, it's important that you understand whose interests REALTORS® are legally bound to serve in a real estate transaction.

Listing Agent

The Listing Agent is under contract with the seller to market and sell their property for the best possible price. Working with a listing agent means that they can:

- Arrange a showing of the property.
- · Assist with financing the property.
- Provide details about the property.
- · Explain all the forms and agreements related to buying the property.

Buyer Agent or Your Personal REALTOR®

When you engage the services of your own personal agent—someone who is under contract to work solely in your best interest—you get all of the same services listed above **plus** your personal REALTOR® provides:


- Confidential assistance that addresses your needs first.
- · Honest, loyal and diligent care, free from any conflicts of interest.
- Access to all listings including MLS, bank-owned properties, distress and estate sales, and homes that were on the market where the seller might still be interested in selling.
- Expert advice on useful clauses such as home inspections and financing to protect you fully.
- Expert negotiation of the offer to purchase, to achieve the best possible price and terms.
- Expert advice on market value, inclusions, location, as well as help you decide when you should walk away.
- Discovery and disclosure of all information about the property including liens, warranties, disclosures, seller's purchase price, and market and planning activity in the area.

As your Personal REALTOR®, my job is to ensure you are an educated buyer in all aspects of your home buying process.

About Me



"My passion for providing excellent real estate services comes from my love of helping people."



As a licensed sales representative working in the Kitchener-Waterloo region, I work tirelessly to make my client's experience as a homebuyer/seller as effortless as possible. This is established by maintaining high ethical standards and providing seamless communication not only with my clients, but my fellow agents as well.

I have worked in this industry for 10 years and therefore I understand what it takes to succeed in real estate. I've learned many things along the way to help benefit you such as: avoid overspending at all costs, establish a budget and stick to it, make sure to take the time to properly stage your home to sell it fast! As well as, making sure you understand the market conditions before submitting an offer or price your home and these are to just name a few.

From purchasing your first home to scouting out good investment properties, I can take you step by step to secure your financial future. Regardless if you are a first-time buyer, investor, or are looking to rent your home, I'd be happy to assist you!





Sheeba Kaladgi
Sales Representative




04 | Education Process: O4 | Be Informed Every Step of the Way

- 1. After our initial fact gathering meeting, I enter a detailed summary of your wants and needs for a home into my database and a variety of property search programs. This information is instantly shared with our entire team at RRI Realty, other agents and potential sellers to begin the property match process.
- 2. I won't bombard your email with information that is not relevant to you. I will provide daily update emails on all the homes that are new to the market or have had a recent price change which match a broadened scope of what you are looking for.
- 3. As market area specialists with a pulse on local and national real estate market trends and changes, we also ensure you are kept informed of all relevant industry changes that may impact your buying decision, including price trends and mortgage rates.
- 4. I personally inspect all the potential properties in the area and take in several listings ourselves. This hot new listing information is passed on to my clients first.
- 5. You get all the information about every property that, as a REALTOR®, only I have access to.
- 6. When you find a home that peaks your interest, simply contact me and I will arrange a convenient time to view.

Remember, when selecting what homes to view...

- Choose different styles and types of home that meet your needs.
- Drive by the home and area for your first impression.
- Select a maximum of 5 homes to visit in one day (3 to 4 is best).
- Schedule time after the showings to sit down and discuss the homes merits.



Naking an O5 | Educated Offer

The ongoing communication and education you will receive from me will empower you to get the best possible deal on the home that you desire.

You've found the one. Fantastic! Here's what happens next:

- 1. I will conduct a detailed CMA (Comprehensive Market Analysis) complete with comparable active and expired listings, recent solds and historical data relevant to determining the market value of the home. This will empower you to make an informed decision.
- 2. I will prepare an offer that protects you, follows your instructions and matches your schedule and needs.
- 3. I will explain the details of the offer, the terms and suggest options for specialty clauses ensuring you know exactly what you are agreeing to.
- 4. I will present and negotiate the offer on your behalf to get you the home that you want at the price and terms you want.

What happens after this:

- The seller may accept your offer congratulations!
- The seller may reject your offer not common, but it can happen and I would endeavor to find out why.
- The seller may counter sign changing the terms of the offer and presenting the offer back to you.
- Our negotiations continue until we reach agreeable terms between the seller and yourself, or until I know an agreement cannot be reached and it is time to walk away.

Negotiation FAQs:

1. How long will the negotiations take?

This is perhaps the most shocking part of things for many people. Commonly, negotiations are wrapped up within 24-48 hours. In other words, if we were to write an offer at noon, it would not be unusual to receive a response (typically a counter offer) by the evening. If we didn't get it to an acceptance that evening, it wouldn't be unusual to have an accepted offer by the next evening.

2. If the seller accepts my first offer, am I forced to buy? (and shouldn't we have then offered lower?)

No (and no). Unless we are writing an offer without subjects (which is REALLY unusual and we'll have talked about this a lot beforehand in that case), you will have a period of time (typically 7-10 days) to investigate whether or not this home will be acceptable to you. If you don't like something you find out about this home during that period of time, we will be able to walk away and the contract will collapse.

3. How low should we offer?

This is a strategy question and the answer is that it depends on too many factors for there to only be one answer. There are times when an offer at 5% off of list price is perfectly acceptable/appropriate. Similarly, there are times when an offer above list price is appropriate. When we sit down to prepare an offer, we will discuss this topic at length.

4. What if there are other offers? Will I know what they are offering?

When an offer is received, the listing agent has a duty to have the offer presented "without delay." Furthermore, offers have an expiry clause – meaning that if the seller does not respond before a certain time, the offer ceases to exist. Despite this, there are occasions when homes attract multiple offers. We'll talk through detailed strategy should this happen, but here are some basic things to know. When you submit an offer knowing that there is another offer, you will likely only get one chance to offer. In other words, it is rare to see counter offers made at this point – it is assumed that buyers are offering their best terms and the seller will typically just choose an offer. In order to make your offer as competitive as possible, we will want to ensure that we have as few subjects as are necessary to properly protect you, we are offering as high a price as you are comfortable with and we are offering the completion/possession dates that most closely match what the seller is looking for. From this perspective, the experience of multiple offers is very similar to making blind bids at an auction. The terms of an offer are almost always confidential until subjects are removed. The seller will typically not disclose the price they have accepted (for fear that it will jeopardize future negotiations should this offer collapse).

5. How many counter offers can we make?

As many as you'd like! However, our experience has proven that once we get past 3 counter offers from either side (i.e. 5 - 6 total counter offers), our chances of reaching mutually acceptable terms start to diminish. Remember, the goal of a negotiation is to find mutually acceptable terms. Our goal is to find the bottom end of their acceptable price range and we will never do so if they feel like we are trying to take advantage of them.

Glossary:

When buying a home there are certain documents and information that is common across all types of property be it a single family home, condo or townhouse.

Title

This document is registered at the land title office at the time of completion and it is proof of ownership. Charges to the title such as mortgages, easements, covenants, etc. will show up on this document.

Property Disclosure Statement

The seller fills out this document at the time they list the property for sale. The form is a representation of the condition of the home to the seller's knowledge.

Grow-op

This is a property that has been used for the growth or manufacture of illegal substances. There can be many issues that cannot be seen with the naked eye in a home that has been used as a grow-up, such as moisture, electrical, and ongoing criminal activity. Sellers have a legal obligation to disclose if they are aware of any such history. Nevertheless, our due diligence process will involve verifying these facts.

Fixtures

These are items that are affixed to the wall/ceiling that should be included with purchase. These are usually items that have been screwed in (ie chandelier).

Chattels

Are items that are easily removed and will be taken from the home by the seller – pictures on the wall, furniture, etc.

Condition of The Home

The condition of the home at the time of purchase should be in the same condition as when the buyer last viewed the home. The challenge some of our clients have experienced is that their opinion of condition and the sellers has been different. Rest assured that if this becomes a problem, we will work with you and the seller to get a resolution.

Completion

Completion is the day that the money and title of the property exchanges hands, this is handled by the lawyers/notaries. A few days before completion you will need to go to your lawyer/notaries office to review and sign the documents. On the completion day itself, our office will call you once we receive confirmation of completion.

Possession

Possession is the day you get physical possession of the property. This typically happens 1-3 days after completion. On occasion, the seller will allow keys to be released earlier than indicated in the contract. Rest assured, we will do our best to make this happen for you. However, for the purposes of planning your move count on the keys to be available at the time and day indicated on page 2 of the contract of purchase and sale.



06 | Conditions, Home Inspections and Waivers

The offer has been accepted. Now we need to satisfy the conditions.

This usually involves performing a home inspection, getting the rest of your personal information and the property information to your mortgage broker or bank and arranging for the other information that might be necessary, like surveys, water tests and condominium documents. I will help you make the necessary arrangements to ensure that the entire process runs smoothly before the deadline.

Next, you will need to add some people to your team.

Finding a Home Inspector

Home inspections allow you to scrutinize the details of the home and save you from some unpleasant surprises. Below is a list of recommended professionals, but keep in mind when making your decision....

- Ensure that the home inspector is a qualified professional.
- Ensure the home inspector checks for visible issues with plumbing, electrical systems, the roof, insulation, walls, ceilings, floors and windows, and the condition of the foundation. They can also check that included chattels, like furnaces and air conditioners, are working.
- Ensure your home inspector gives you an up close and personal look at your new home. It takes about 3 hours to go through all the systems, and if there are any problems, you will see them with your own eyes. They will also give you maintenance tips and easy fix-ups, if necessary.
- Ensure that in the end, you receive a detailed report that summarizes the condition of your home.



Choosing a Lawyer

Your lawyer is an invaluable member of your team whose job is to ensure that you get what you are paying for and in accordance with the terms of your agreement of purchase.

Your lawyer will ensure:

- there is nothing on title that is not supposed to be there.
- the property taxes, utilities and condo fees, if applicable, are up to date.
- you have all the information that you need about your new home.
- your mortgage lender is satisfied and that your mortgage is secured on property title as required by your mortgage agreement.
- you know exactly how much money you will need in order complete the transaction.
- they also ensure that the seller gets paid the purchase price.
- title is legally transferred

Lawyer Recommendations:

Victor Hussein, Victor Hussein Law Office – 519-744 8585 - victor@vhlaw.ca

Don Travers, Paquette Travers Lawyers - 519-744-2281 - info@paquettetravers.com

Arun Bhatia, Bhatia Law Office – 519-749-0436 - info@bhatialawoffice.com



100 STEP

Preparing to Move

Typically you will have anywhere from 30 to 90 days to get everything ready for your home. It could be shorter or longer, depending on what you need and have agreed upon with the seller. The closing date is usually the same as your move-in date. It is a good idea to get things organized well in advance of the closing date to reduce the stress of the move.

Lawyers: I will send your lawyer the information about your purchase. You will need to provide the lawyer with some additional information: insurance, down payment information, fee payments, adjustment payments and possibly other signed documents that they ask you for. You will meet with the lawyer about a week before the closing to finalize everything.

Down Payment and Closing Costs: Make the necessary arrangements to have the funds available when the lawyer asks for it. Liquidating some assets can require additional time.

Movers: Whether you are using professional movers, renting a truck or getting a bunch of friends together, plan and organize it early.

Insurance: The lawyers will need a copy of your home insurance before closing so that the financial institution will release the money to them. Call your insurance broker with the listing information. They may want to know the age of the house, condition of the roof, furnace, electrical system, as well as other general information.

Change of Address: It's time to start giving out your new address to everyone.

Utilities: It is important that you call the local utilities to get their services changed into your name. These include phone, internet, television, gas, electricity, water, and any rental agreements. Remember too, to cancel the services at your old address.



08 | Move in Congratulations!

As your personal REALTOR®, I know my role doesn't end just because I've handed you the keys.

You can call on me any time. Whether it's:

- · Recommendations on contractors or other professional services to hire
- · Any issues with your home after moving in
- · Questions for the listing agent or previous owner
- Evaluation of your home value over time
- · Questions about the local real estate market
- · Advice on purchasing an investment property
- · Referrals to friends and family
- . When you're thinking about selling
- . Or any other real estate related matter you need

As always, my advice is fast, free and confidential.

I'm here for you, through your move to date and beyond.

A Few Words From My Clients

She had our best interest at heart!

"When I was looking to sell my first home in Kitchener, I called Sheeba up. My dad and I met her at an open house a few years prior, and she had left a positive impression on us. I am extremely glad I called upon her services as she had our best interest at heart throughout the process from start to end. After expressing my interest to list my house and the urgency with which I wanted to sell, Sheeba understood this and acted fast despite the competing priorities she had ongoing. She got the place staged that same day through her contacts, photographed and listed shortly after! Sheeba got the job done helping to sell my place during a challenging time in March 2020 when Ontario had entered a lockdown during the COVID-19 pandemic at its height. Open houses were not permitted due to health reasons but despite this challenge Sheeba generated a lot of interest for the house through her marketing expertise and staging efforts. Ultimately, she managed to get us a selling price that was way above our expectations. I am certain that if she can work for her clients under these circumstances, she can get the job done for her clients under any condition. Me and my family are looking forward to working with Sheeba again in the future as we know she works extremely hard and simply put will get the job done for us if we are buying or selling. Thank you Sheeba!!."

-Saadat

The best real estate agent!

"I met with many real estate brokers and agents of Kitchener/ Waterloo, can say with confidence that Sheeba is the best real estate agent.

Sheeba has the qualities that make her an extremely successful and effective real estate agent. I can't say enough about her professionalism and knowledge within the industry and about Waterloo/Wellington Region. She has high integrity and is very conscientious and tenacious, always keeping the client's best interests in her mind. She treated my wife and me with professionalism and courtesies. One of the qualities, I respected the most was her professional style. She gets to the point quickly yet professionally, always respecting ours precious time. She does a great job of listening to our needs and does not waste time showing properties which doesn't meet our objectives. She does research to assist with assessing a fair market value of the property for the offer and then negotiates effectively with the opposing broker on behalf of the client. She is extremely responsive to questions, often responding immediately to my late-night emails, SMS, and phone calls. She shows great attention to the details enabling the transaction to get done. I have the highest level of confidence in her. Our sell and purchase of houses transactions went very smoothly, and we closed on time both properties.

She is very smart, and transactions can sometime become very complex. I have the highest level of confidence in her and feel she would be able to properly assess any situation and figure out an effective solution. In future transactions, I will only have Sheeba to represent me.

-Khalid



Common Closing costs For Buyers

Funds to cover your down payment and closing costs will most likely have to be in the form of a bank draft or wire transfer to your lawyer's trust account. Your lawyer will detail the exact amounts required for:

- Balance of down payment after initial deposit with offer.
- Mortgage loan administration and/or appraisal fees, if applicable.
- · Points, or loan discount fees, you pay to receive a lower interest rate, if applicable.
- Credit report fees.
- Mortgage insurance premiums if applicable (CMHC).
- Land transfer tax and title registration fees.
- Title insurance policy premiums.
- Survey expense if applicable.
- Legal fees and associate disbursements (couriers, copies etc.).
- Pro-rated amounts for your share of any prepaid costs, such as utility bills and property taxes.





Sheeba Kaladgi

Sales Representative

Royal LePage Wolle Realty, Brokerage 180 Northfield Drive, W, Waterloo N2L 0C7

Office: 519-747-2040 Direct: 519-573-4884

sheebak@royallepage.ca

www.sheebak.ca

SheebaKaladgi

www.facebook.com/skaladgi



